

Occupational Health and safety checklist Agriculture and Horticulture¹

To be filled in by company of company / client

Name of company/client:

Filled in by:

Date (dd-mm-yyyy):

Job title temporary worker:

Brief job description (can also be attached as an appendix):



The company / client is aware of its legal obligation to:



inform the temporary worker before starting work about the risks and measures that are taken to mitigate those risks.



provide the temporary worker with the required personal protective equipment (PPE) and work clothing before they start work.



train the temporary worker in such a way that they know how to do the work (safely) and where to go for help.



supervise the temporary worker and oversee the workplace.

These obligations that the hiring employer has are stipulated in the Occupational Health and Safety Act and the Waadi Act. With this checklist, we provide you with guidance on how to fulfil these obligations properly. The checklist has been compiled with great care, but we cannot guarantee that it covers all focus areas.

The hiring party remains responsible for preventing risks to the hired worker.

Information sources:



Detailed regulations can be found in the:

Occupational Health and Safety Act: specifically article 1 paragraph 1;

article 3; article 5 paragraph 5; article 8.

Waadi (Dutch Workers Allocation by Intermediaries Act): article 11

Waadi (Dutch Workers Allocation by Intermediaries Act): article 11.
Focus areas and tips for working in a safe and healthy way in the Health and Safety Catalogues of the agricultural and green sectors:

www.agroarbo.nl.





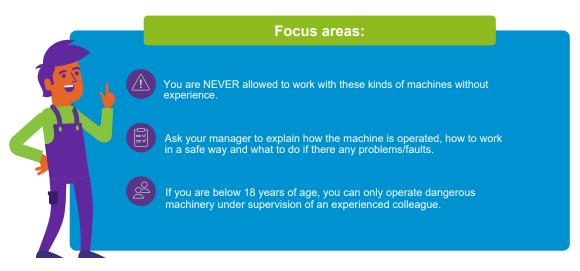
Specifically for arable farming / outdoor crops, floriculture, fruit growing and greenhouse horticulture.



1	Formal requirements Does the work have any special requirements for:	
A	Diplomas/certifications? Temporary workers must be in the possession of valid safety diplomas o certificates for the work they will be doing.	r
	☐ Yes ☐ No	
	If yes:	
	Driver's license: B BE C CE DE	
	☐ Tractor license	
	Forklift driver certificate	
	Spraying license / certificate of competence for the application of plant protection products and biocides	
	Other, namely:	
	B: Passenger car, BE: Passenger car + trailer, C: Truck, CE: Truck + trailer, DE: Bus + trailer	
B	Any health conditions and vulnerable groups at risk? Are there any risks associated with the work that calls for additional health-related requirements or could pose risks for people who are more vulnerable? (e.g., pregnant, older, minors, non-native speakers)? Yes No	
	If yes:	
	☐ Infection risks/vaccination required ☐ Extra risks if pregnant of breastfeeding	
	Exposure to allergens/risk of hypersensitivity	
	Other, namely:	
C	The work is mentally demanding (stress risks)	
	Not mentally demanding work	
	Causes pmental strain (difficult, very precise, a lot all at once, time pressure, risk of harm)	
	Comes into contact with aggressive or other undesirable/threatening behaviour	
	Who is the confidential counsellor?	
	How can they be reached?	
2	Introduction and supervision The temporary worker needs to be given instructions and must knowhere they can turn to with any questions. Indicate who will be responsible for instructing/supervising the temporary worker when comes to:	
	Carrying out tasks/using equipment in the correct way:	
	Company rules and facilities: house rules/codes of conduct, traffic rules, use of vehicles, breaks, asking for help, BHV (company emergency response measures), absenteeism and leave:	
	Information about working in a safe and healthy way (your prevention officer):	
	After the first few weeks, who	
	will hold an evaluation on the	
	above points?	TO THE



3 Specific risks and mitigation measures
A The temporary worker will work with machinery - such as tillage, transport, harvesting machinery - where there is a risk of getting cut, crushed, trapped, etc.
Yes
No
Description:



B The temporary worker will work in an environment with moving vehicles - such as machinery for transportation, tillage, harvesting - where there is a risk of collision.

☐ Yes ☐ No

Description:



The temporary worker will be working near machinery - such as sorting belts and harvesters - where there is a chance of being caught or trapped.

Yes	☐ No
Description:	

Focus areas:



Be careful of moving parts of machinery. Maintain distance.



Do not wear any loose clothing, jewellery or have long hair loose

Click here for the Stigas 'Getting trapped' video on Stigas - getting trapped - YouTube

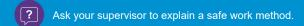
The temporary worker will be working with (gardening) tools - such as knives, pruning shears - where there is a chance of being cut.

Yes		No

Description:

Focus areas:








The temporary worker will be working with (gardening) tools - such as knife, pruning shears - where there is a chance of getting cut.



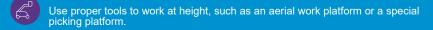
Y	es			

Where and when:

Focus areas:



☐ No



? Ask your manager to explain safe working practices.

Click here for the Stigas 'Falling from height' video on Stigas - falling from height - YouTube



Yes		☐ No		-	
Vhere and	when:				
		Focus	areas:		
***	the re-entre expired (a	ork amongst crops if ry period has not yet t least 24 hours and some agents).		Protect your skin as much possible with cotton clothir pants, long sleeves) and c gloves.	ng (long
	not provid	o is wet, cotton clothing w le adequate protection. In wear rainwear. Clean yo after use.		Wash your hands before eating, drinking, smoking.	
₹°	Wear clea day.	n clothes every			
Bent over wo	orking positi	letizing crates and boxes)	ng).	e shoulder height, kneeling,	,
Bent over wo other uncome squatting). Short-cycle wo other uncome squatting. Short-cycle wo other ot	ng (e.g. pall orking positi ofortable po- work and re- rk. nd shocks w	letizing crates and boxes)	ng). hands abov iing, picking		,
Bent over wo other uncome squatting). Short-cycle wo other uncome squatting. Short-cycle wo other ot	ng (e.g. pall orking positi ofortable po- work and re- rk. nd shocks w	letizing crates and boxes; ions (e.g. during harvestir sitions (e.g. working with petitive actions (e.g. prun	ng). hands abov iing, picking		
Bent over wo other uncome squatting). Short-cycle wo other wood of the standing wood other, name	ng (e.g. pall orking positi ofortable po- work and re- rk. nd shocks w	letizing crates and boxes; ions (e.g. during harvestir sitions (e.g. working with petitive actions (e.g. prun when driving over uneven	ng). hands abov iing, picking		
Bent over wo Standing wo Vibrations ar	ng (e.g. pall orking positi ofortable po- work and re- rk. nd shocks w ly:	letizing crates and boxes; ions (e.g. during harvestir sitions (e.g. working with petitive actions (e.g. prun when driving over uneven	ng). hands abov iing, picking terrain		
Bent over wo squatting). Short-cycle vo Standing wo Vibrations ar Other, name	ng (e.g. pall prking position of position	letizing crates and boxes; ions (e.g. during harvestir sitions (e.g. working with petitive actions (e.g. prun when driving over uneven Focus manager to explain what strenuous way of working	ng). hands abov iing, picking terrain	peeling bulbs). Alternate tasks as much as	

Work environment and work clothes

The temporary worker works:								
indoors outdoors								
in cold stores								
and will need the following items of work clothing when carrying out								
the work:								
Equipment	Provided by the client							
Good shoes	Yes Other, namely:							
Safety shoes type S2 / Safety boots type S4 Safety shoes type S3	☐ Yes ☐ Other, namely:							
Work pants / overall	Yes Other, namely:							
Sweater	☐ Yes ☐ Other, namely:							
☐ Work coat	☐ Yes ☐ Other, namely:							
Raincoat and rain pants	Yes Other, namely:							
Bodywarmer	Yes Other, namely:							
Sun protection	Yes Other, namely:							
☐ Winter clothes	☐ Yes ☐ Other, namely:							
Other, namely:								
	Focus areas:							
Protective clothing against the sun includes long pants, a long-sleeved shirt, a cap with neck flap or a wide-brimmed hat, and sunscreen (factor 20 or higher) for unprotected skin.								
The temporary worker will be working in situations where there is a lot of dust (e.g. sorting potatoes).								
☐ Yes ☐ No								





Where and when:

	40 p	dust mask	atory protection. At or type P2 dust ma ith code FFP2). Ty !!	ask (e.g.,	(S)	Keep your respiratory protection clean. Do not wear it on your hair or around your neck.			
		Renew res according t	piratory protection to the instructions	for use.		Also wear dust goggles and gloves.			
			oncentrations of du t mask with a blow dust suit.			Don't smoke, drink, or eat at the work place.			
		ther risk cklist?	s the tempor	rary wo	rker f	faces that are not listed			
Yes		☐ No							
Desc these									
Cautio	n, th	e tempoi	rary worker:						
***	does not apply the plant protection products and biocides themselves (e.g. when spraying crops, spreading granules and disinfecting bulbs) ³ ;								
Ŏ	does not work in ULO cells (ULO = Ultra Low Oxygen = cells/spaces with hardly any oxygen). These are cold stores for storing fruit.								
Date:									
Signatı	ure								

Focus areas:





